

PRELIMINARY DATASHEET

Parallel (Common-cathode) 1200V 15A Silicon Carbide Schottky Diode in TO247-3L package


APPLICATIONS

- Switch mode power supplies (SMPS)
- Power factor correction (PFC)
- Motor drives
- > High speed rectifiers
- Uninterruptible power supplies (UPS)
- Induction heating
- Solar inverter

FEATURES

- > 175 °C maximum junction temperature
- > Extremely fast switching independent with temperature
- Positive temperature coefficient for safe operation and ease of parallelng
- No reverse recovery or forward recovery
- Pb-free finished; RoHS compliant





MAXIMUM RATINGS (per Diode)

Parameter	Symbol	Value	Units
Repetitive peak reverse voltage	V_{RRM}	1200	٧
DC forward current T _C = 130 °C	I _{F(AV)}	15	
Surge non-repetitive forward current, half sine wave $T_C = 25$ °C, $t_P = 8.3$ ms	I _{FSM}	71	A
Operating junction and storage temperature range	T _j , T _{stg}	-55 to 175	°C

Thermal Characteristics

Parameter	Symbol	Max. Value	Units	
Characteristics				
Thermal resistance, junction to case, per Diode	RthJC	1.1	°C/W	

Electrical Characteristics (per Diode), at T_i = 25°C, unless otherwise specified

Parameter	Symphol	Value			11
	Symbol	Min.	Тур.	Max.	Unit
Static Characteristics	·				
Reverse leakage current $V_R = 1200V$, $T_i=25$ °C $V_R = 1200V$, $T_i = 175$ °C	lr	-	-	250 350	μА
Forward voltage drop I _F = 15A, T _j = 25 °C I _F = 15A, T _j = 175 °C	V _F	-	1.7 2.8	2.0	٧
Dynamic Characteristics	·				
Total capacitive charge V _R =600V, I _F =15A, T _j =25°C V _R =600V, I _F =15A, T _j =150°C	Qc	-	27 27	-	nC

Website: <u>www.iqxprzpower.com</u> Telefax +632 837 1538



Figure 1 – Forward voltage drop vs forward current

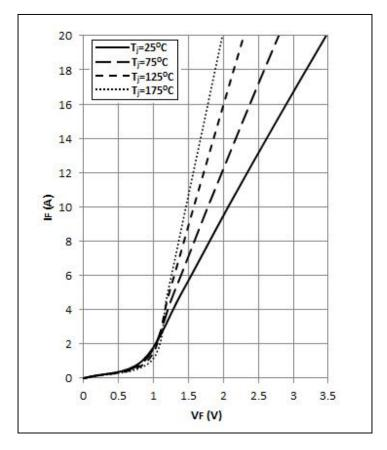
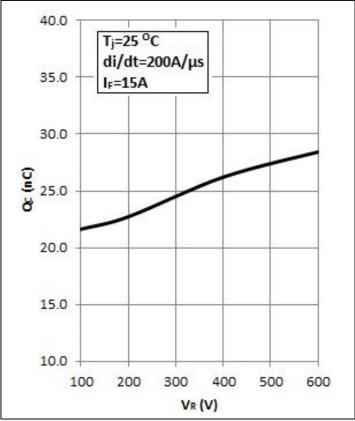


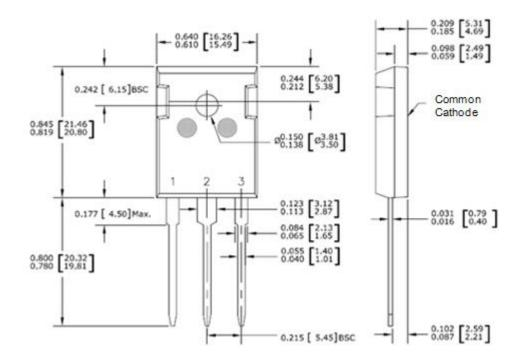
Figure 2 – Recovery charge vs Reverse voltage



Revision 0: 13-May-14



Package Outline Drawing



Disclaimer

These specifications may not be considered as a guarantee of components characteristics. Components have to be tested depending on intended application as adjustments may be necessary. The use of **iQXPRZ Power Inc.** components in life support appliances and systems are subject to written approval of **iQXPRZ Power Inc.**

Revision 0: 13-May-14